

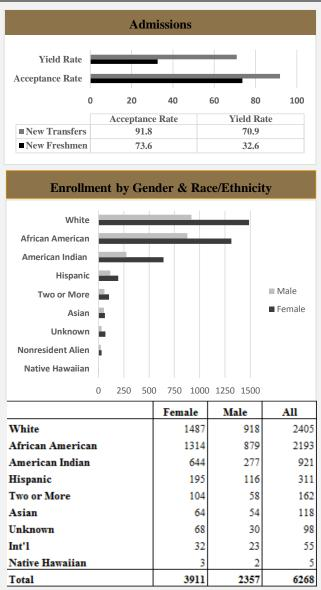
.

Fast Facts Fall 2016

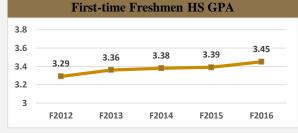
1

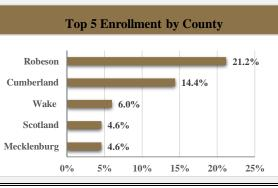
S

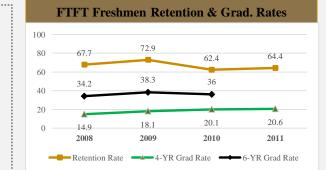
Office of Institutional Research



<u>Key Facts</u>		
New Freshmen	1,091	
New Transfers	537	
New Graduate	252	
Total Undergraduate	5,514	
Total Graduate	754	
In-State	6,058	
Out-of-State	210	
States Represented in Student Body	33	
International (Included in Out-of-State)	55	
Countries Represented	13	







Degree Awa	rded
Bachelor's	936
Master's	234
Total	1,170

Financial Aid for Full-time Undergraduates

No. of Students Applied Need-Based Financial Aid	4,067
No. of Students Awarded Any Financial Aid	3,561
Avg. Financial Aid Package	\$10,204
Avg. Percentage of Need That Was Met	64%
No. of Students Awarded Need-based Scholrship	3,056
Avg. Need-based Scholarship	\$6,932
Percentage of Pell Recipients	57%

Employees		
EHRA Teaching Faculty	392	
Non-Teaching EHRA Employees	80	
SHRA Employees	396	
Total Employees	868	